

Original Investigation | Substance Use and Addiction A National Survey of Marijuana Use Among US Adults With Medical Conditions, 2016-2017

Hongying Dai, PhD; Kimber P. Richter, PhD

Abstract

IMPORTANCE The number of states legalizing marijuana for medical and recreational use is increasing. Little is known regarding how or why adults with medical conditions use it.

OBJECTIVES To report the prevalence and patterns of marijuana use among adults with and without medical conditions, overall and by sociodemographic group, and to further examine the associations between current marijuana use and the types and number of medical conditions.

DESIGN, SETTING, AND PARTICIPANTS This survey study used a probability sample of US adults aged 18 years and older from the 2016 and 2017 Behavioral Risk Factor Surveillance System, a telephone-administered survey that collects data from a representative sample of US adult residents across the states regarding health-related risk behaviors, chronic health conditions, and use of preventive services.

MAIN OUTCOMES AND MEASURES Current (past month) and daily (≥20 days in the last 30 days) marijuana use.

RESULTS The study sample included 169 036 participants (95 780 female [weighted percentage, 52.0%]). Adults with medical conditions had higher odds of reporting current marijuana use than those without medical conditions (age 18-34 years: adjusted odds ratio, 1.8 [95% CI, 1.5-2.1]; age 35-54 years: adjusted odds ratio, 1.4 [95% CI, 1.2-1.7]; age ≥55 years: adjusted odds ratio, 1.6 [95% CI, 1.3-2.0]), especially among those with asthma, chronic obstructive pulmonary disease, arthritis, cancer, and depression. Among those with medical conditions, the prevalence of marijuana use decreased with increasing age, ranging from 25.2% (95% CI, 22.0%-28.3%) for those aged 18 to 24 years to 2.4% (95% CI, 2.0%-2.8%) for those aged 65 years or older for current marijuana use and from 11.2% (95% CI, 8.7%-13.6%) to 0.9% (95% CI, 0.7%-1.2%), respectively, for daily marijuana use. Most adults who used marijuana (77.5%; 95% CI, 74.7%-80.3%), either with or without medical conditions, reported smoking as their primary method of administration. Adults with medical conditions were more likely than those without medical conditions to report using marijuana for medical reasons (45.5% [95% CI, 41.1%-49.8%] vs 21.8% [95% CI, 17.8%-25.7%]; difference, 23.7% [95% CI, 17.8%-29.6%]) and less likely to report using marijuana for recreational purposes (36.2% [95% CI, 32.1%-40.3%] vs 57.7% [95% CI, 52.6%-62.9%]; difference, -21.5% [95% CI, -28.1% to 14.9%]).

CONCLUSIONS AND RELEVANCE This study found that marijuana use was more common among adults with medical conditions than those without such conditions. Notably, 11.2% of young adults with medical conditions reported using marijuana on a daily basis. Clinicians should screen for marijuana use among patients, understand why and how patients are using marijuana, and work with patients to optimize outcomes and reduce marijuana-associated risks.

JAMA Network Open. 2019;2(9):e1911936. doi:10.1001/jamanetworkopen.2019.11936

Den Access. This is an open access article distributed under the terms of the CC-BY License.

JAMA Network Open. 2019;2(9):e1911936. doi:10.1001/jamanetworkopen.2019.11936

Key Points

Question What are the prevalence and patterns of marijuana use among adults with medical conditions?

Findings This survey study using data from 169 036 participants in the 2016 and 2017 Behavioral Risk Factor Surveillance System surveys found that, compared with adults without medical conditions, adults with medical conditions had a significantly higher prevalence of current and daily marijuana use, were more likely to report using marijuana for medical reasons, and were less likely to report using marijuana for recreational purposes. Among respondents with medical conditions, 11.2% of young adults reported using marijuana on a daily basis, and the prevalence of marijuana use decreased with increasing age.

Meaning Clinicians should discuss marijuana use with their patients to optimize medical outcomes.

+ Supplemental content and Audio

Author affiliations and article information are listed at the end of this article.

Introduction

Public opinion on marijuana has changed dramatically over the last 2 decades. Support for legalization has doubled since 2010, and currently, 62% of US adults support marijuana use.¹ Although marijuana is still classified as a schedule I drug at the federal level, as of June 2019, 33 states and the District of Columbia have legalized 1 or more forms of marijuana; 11 states and the District of Columbia have legalized 1 or more forms of marijuana; 11 states and the District of Columbia have approved marijuana for both medical and recreational uses.² In the meantime, current (past-month) marijuana use has increased from 6.2% in 2002 to 9.6% in 2017 among persons aged 12 years or older in the United States.³ In 2017, 24.4 million US adults aged 18 years or older were current users of marijuana; young adults aged 18 to 25 years had the highest prevalence (22.7%).³

Although much policy change has focused on the medical use of marijuana, very little is known regarding whether or how it is actually used for medical purposes, including whether patients are using nonprescribed marijuana for medical purposes (ie, self-medicating) or obtaining marijuana in accordance with physician recommendations. Few studies have examined the characteristics of marijuana users and the prevalence of use among populations with different medical conditions. Those who use marijuana believe that its benefits include pain management, ameliorating chronic conditions such as epilepsy and multiple sclerosis, and relieving anxiety, stress, and depression.⁴ Current research suggests that both short- and long-term marijuana use are associated with several adverse health outcomes, including respiratory symptoms, cognitive decline, neurological changes, and psychiatric conditions including addiction.⁵ Other potential long-term health consequences include cancer, chronic obstructive pulmonary disease (COPD), and heart disease.⁵

A previous study⁶ found that individuals who used marijuana in the past year were less likely than nonmarijuana users to have diabetes but more likely to have depression. The prevalence of marijuana use was not significantly different among those with and without multiple medical conditions.⁶ However, that study was limited to marijuana use of middle-aged and older adults (ie, those aged \geq 50 years) in the past year.

The fundamental pattern of the use of marijuana among patients with medical conditions remains unknown. Hence, it is not clear how many patients with medical conditions are using marijuana or how they are using it, and this is a critical knowledge gap. Clinicians should know whether marijuana use is prevalent among their patients with chronic illness, to implement screening and counseling regarding potential health risks and benefits. Policy makers should know whether highly vulnerable patient populations are using marijuana to determine whether heightened surveillance is needed to determine the associations of marijuana use with medical care and outcomes.

To begin to address this knowledge gap, we used a probability sample by combining the 2016 and 2017 Behavioral Risk Factor Surveillance System (BRFSS) surveys—the nation's largest health survey—to assess the prevalence of current (past-month) and daily (\geq 20 days in the last 30 days) marijuana use across key sociodemographic groups. We further examined the associations between current marijuana use and the types and number of medical conditions, stratified by 3 age groups (18-34, 35-54, and \geq 55 years). This study also determined the method of administration by which participants primarily use marijuana and assessed whether they used marijuana for medical or recreational purposes.

Methods

Data

The BRFSS is a telephone-administered survey that collects data from a representative sample of US adult residents across the states regarding health-related risk behaviors, chronic health conditions, and use of preventive services. The survey uses a random digital dialing technique with no incentive for participation.⁷ The BRFSS completes more than 400 000 adult interviews each year, and the

JAMA Network Open. 2019;2(9):e1911936. doi:10.1001/jamanetworkopen.2019.11936

combined 2016 and 2017 BRFSS included a total of 936 945 respondents (486 303 in 2016 and 450 642 in 2017). The overall median response rates for participating states and territories were 47.1% and 45.9% for the 2016 and 2017 BRFSS, respectively.⁸ Survey items on marijuana use were first added to the BRFSS in 2016 as an optional module in select US states and territories (**Table 1**). Our analysis includes respondents who were administered the marijuana use module in the 2016 and 2017 BRFSS surveys. Informed consent was obtained from all participants before the interview. A detailed description of the BRFSS survey design, questionnaires, and data collection can be found on the BRFSS website.^{7,9} Because the BRFSS provides publicly available deidentified data, this study

Table 1. Prevalence of Current and Daily Marijuana Use in Select Geographic US Regions by Medical Condition Using Combined 2016 and 2017 Behavioral Risk Factor Surveillance System Surveys^a

| | Current Marijuana Use | | Daily Marijuana Use | | | | | |
|---|--------------------------------------|------------------------------------|----------------------|----------------------------------|--------------------------------------|------------------------------------|---------------------------|----------------------------------|
| | Weighted % (95% CI) ^b | | | Weighted % (95% CI) ^b | | | | |
| Characteristic | No Medical Condition (n = 64 808) | Medical Condition (n = 104 228) | P Value ^c | Adjusted P Value ^d | No Medical Condition (n = 64 808) | Medical Condition (n = 104 228) | - P Value ^c | Adjusted P Value ^d |
| Overall | 8.3 (7.8-8.8) | 8.8 (8.3-9.2) | .21 | <.001 | 3.6 (3.3-4.0) | 3.9 (3.6-4.3) | .27 | <.001 |
| Sex | | | | | | | | |
| Male | 11.3 (10.5-12.1) | 11.1 (10.4-11.9) | .76 | <.001 | 5.4 (4.8-6.0) | 5.2 (4.7-5.7) | .62 | <.001 |
| Female | 5.0 (4.4-5.6) | 6.9 (6.3-7.5) | <.001 | <.001 | 1.7 (1.4-2.1) | 2.9 (2.5-3.4) | <.001 | <.001 |
| Race/ethnicity | | | | | | | | |
| Non-Hispanic white | 8.9 (8.2-9.6) | 8.3 (7.8-8.8) | .14 | <.001 | 4.0 (3.5-4.5) | 3.7 (3.3-4.0) | .27 | <.001 |
| Non-Hispanic black | 10.7 (9.1-12.4) | 9.9 (8.3-11.6) | .49 | .04 | 5.5 (4.2-6.7) | 4.8 (3.5-6.1) | .50 | .39 |
| Hispanic | 6.3 (5.2-7.3) | 9.3 (7.7-10.9) | .001 | <.001 | 2.4 (1.7-3.1) | 4.1 (2.9-5.3) | .01 | <.001 |
| Other | 7.3 (5.5-9.1) | 11.5 (8.8-14.2) | .008 | <.001 | 2.5 (1.6-3.5) | 4.9 (2.7-7.1) | .02 | <.001 |
| Education | | | | | | | | |
| Less than high school | 7.5 (5.5-9.5) | 7.4 (6.3-8.5) | .95 | .02 | 3.6 (2.4-4.8) | 3.6 (2.8-4.4) | .97 | .04 |
| High school graduate | 9.1 (8.2-10.1) | 8.9 (8.0-9.8) | .77 | <.001 | 4.5 (3.8-5.2) | 4.5 (3.7-5.2) | .91 | <.001 |
| Some college | 10.6 (9.5-11.6) | 10.8 (9.8-11.8) | .81 | <.001 | 4.7 (3.9-5.4) | 4.8 (4.1-5.5) | .80 | <.001 |
| College graduate | 5.6 (5.0-6.2) | 6.7 (6.0-7.4) | .02 | <.001 | 1.8 (1.5-2.1) | 2.3 (1.9-2.6) | .07 | .001 |
| Income, \$US | | | | | | | | |
| <25 000 | 8.8 (7.7-9.9) | 10.1 (9.3-11.0) | .06 | <.001 | 4.3 (3.5-5.2) | 4.7 (4.1-5.3) | .53 | .002 |
| 25 000-49 999 | 9.3 (8.3-10.4) | 7.6 (6.8-8.4) | .01 | .005 | 4.3 (3.6-5.1) | 3.8 (3.2-4.4) | .28 | <.001 |
| 50 000-74 999 | 8.3 (6.9-9.7) | 8.8 (7.5-10.0) | .63 | <.001 | 4.0 (3.0-4.9) | 4.1 (3.1-5.0) | .83 | .001 |
| ≥75 000 | 8.3 (7.2-9.3) | 9.3 (8.2-10.5) | .17 | <.001 | 3.1 (2.5-3.8) | 3.7 (2.9-4.5) | .29 | .002 |
| Employment status | | | | | | | | |
| Employed | 9.1 (8.4-9.7) | 10.9 (10.1-11.7) | <.001 | <.001 | 4.1 (3.7-4.6) | 5.1 (4.6-5.6) | .006 | <.001 |
| Unemployed | 11.4 (9.1-13.8) | 16.3 (13.8-18.8) | .006 | <.001 | 5.6 (3.9-7.4) | 7.0 (5.4-8.6) | .26 | .08 |
| Not in workforce | 5.6 (4.8-6.4) | 6.2 (5.6-6.8) | .30 | <.001 | 2.0 (1.4-2.5) | 2.6 (2.1-3.1) | .07 | <.001 |
| Home ownership | | | | | | | | |
| Own | 6.1 (5.5-6.7) | 6.3 (5.7-6.8) | .66 | <.001 | 2.5 (2.2-2.9) | 2.4 (2.1-2.8) | .73 | .008 |
| Rent | 12.1 (11.1-13.2) | 15.1 (14.1-16.2) | <.001 | <.001 | 5.6 (4.8-6.4) | 7.9 (7.1-8.7) | <.001 | <.001 |
| Other | 13.3 (10.8-15.8) | 15.1 (12.6-17.7) | .32 | .006 | 5.8 (3.8-7.8) | 6.6 (4.8-8.5) | .57 | .13 |
| Marijuana legalization status ^e | | | | | | | | |
| No | 6.9 (6.4-7.4) | 6.3 (5.9-6.7) | .05 | <.001 | 3.2 (2.8-3.6) | 2.8 (2.5-3.1) | .06 | <.001 |
| Medical | 6.1 (5.5-6.6) | 7.1 (6.5-7.7) | .01 | <.001 | 2.5 (2.2-2.9) | 2.7 (2.3-3.0) | .66 | .009 |
| Recreational | 11.3 (10.0-12.6) | 14.2 (12.9-15.5) | .003 | <.001 | 4.7 (3.9-5.6) | 6.6 (5.6-7.5) | .005 | <.001 |

^a In 2016, 10 states (Alaska, Colorado, Florida, Idaho, Minnesota, Mississippi, Nebraska, Ohio, Tennessee, and Wyoming) participated in the optional marijuana use module. In 2017, 9 states (Alaska, California, Georgia, Idaho, Minnesota, New Hampshire, South Carolina, Tennessee, and Wyoming) and 2 territories (Guam and Puerto Rico) participated in the optional marijuana use module. ^d Multivariable logistic regression was performed for the multivariate analysis of the difference in marijuana use by medical condition. The analysis was adjusted by age, sex, race/ethnicity, education, income, survey year, and state.

^e In 2016, medical marijuana use was legal in Minnesota and recreational use was legal in Alaska and Colorado. In 2017, medical use was legal in Minnesota, and recreational use was legal in Alaska and California.

^b Weighted percentages and 95% CIs were reported by taking the complex sampling design into account.

 $^{\rm c}\,$ A Rao-Scott χ^2 test was performed for the univariate analysis of the difference in marijuana use by medical condition.

was determined to be nonhuman subjects research by the University of Nebraska Medical Center institutional review board.

Measures

Marijuana Use

Marijuana use was assessed by the question, "During the past 30 days, on how many days did you use marijuana or hashish?" Those who responded that they used it 1 day or more were categorized as current marijuana users, and those who responded that they used it 20 to 30 days were categorized as daily marijuana users. ¹⁰ Of the 170 271 respondents who were administered marijuana use questions, we excluded those who answered "don't know or not sure" (515 participants) or refused to answer (720 participants).

Method of Administration and Reasons to Use Marijuana

Method of administration was assessed by the question, "During the past 30 days, how did you primarily use marijuana?" with response options of "smoke it (for example, in a joint, bong, pipe, or blunt)," "eat it (for example, in brownies, cakes, cookies, or candy)," "drink it (for example, in tea, cola, or alcohol)," "vaporize it (for example, in an e-cigarette-like vaporizer)," "dab it (for example, using butane hash oil, wax, or concentrates)," and "use it some other way." Because the 2016 BRFSS item directed participants to endorse all that apply, whereas the 2017 BRFSS item directed participants to the 2017 BRFSS data. We classified the participants into 6 groups: smoke it, eat it, vaporize it, drink it, dab it, and other way.

An item assessing reasons for using marijuana was included only in the 2017 BRFSS. It was assessed by the question, "When you used marijuana or hashish during the past 30 days, was it for medical reasons to treat or decrease symptoms of a health condition, or was it for non-medical reasons to get pleasure or satisfaction (such as: excitement, to 'fit in' with a group, increased awareness, to forget worries, for fun at a social gathering)?" Participants were classified into 3 groups on the basis of their response: medical reasons, nonmedical reasons, and both.

Medical Comorbidity

Chronic health conditions were assessed by the question, "Has a doctor, nurse, or other health professional ever told you that you had any of the following?" with answers including stroke, heart attack, angina or coronary heart disease, asthma, COPD, diabetes, arthritis, kidney disease, skin cancer, depressive disorder, and other types of cancer. Those who responded as having at least 1 chronic health condition were classified as having medical conditions.

Covariates

Several covariates were included in the analysis to adjust for confounding influences. These covariates included sex (male and female), race/ethnicity (non-Hispanic white, non-Hispanic black, Hispanic, and non-Hispanic other), education level (less than high school, high school graduate, some college, or college graduate), annual income (<25000, 25000, 325000, 5000, 5000, 35000, 399, 2375000, and age (18-24, 25-34, 35-44, 45-54, 55-64, and 265 years).

Statistical Analysis

Weighted estimates of current and daily marijuana use by medical condition were calculated by taking the survey stratum and sampling weights into account, both overall and by sociodemographic factors, for the combined 2016 and 2017 BRFSS data. Group differences between those with and without medical conditions were detected by a Rao-Scott χ^2 test in the univariate analysis and the logistic regression model in the multivariable analysis. We further performed separate logistic regressions to examine the associations between marijuana use and the types and number of medical conditions. In the multivariable analysis, sex, age, education, income, race/ethnicity, and

state were included as covariates. The 2017 BRFSS data were used to report the method of administration and reasons to use marijuana among current marijuana users. Statistical analyses were performed using SAS statistical software version 9.4 (SAS Institute), and 2-tailed *P* < .05 was considered statistically significant.

Results

The study sample included 169 036 participants from the combined 2016 and 2017 BRFSS surveys (95 780 female [weighted percentage, 52.0%]; non-Hispanic white, 60.9%; non-Hispanic black, 11.0%; Hispanic, 19.9%; college graduate, 26%; annual income \geq \$50 000, 46.7%). Overall, 53.7% of adults reported at least 1 medical comorbidity. Compared with those without medical conditions, adults who reported any medical conditions were more likely to be older, female, non-Hispanic white, have less than a high school education, have annual income less than \$15 000, and own a home and were less likely to be employed. The eTable in the Supplement compares sociodemographic characteristics of adults with and without medical conditions.

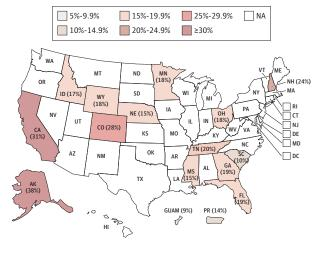
Table 1 presents the prevalence of current and daily marijuana use by medical condition and sociodemographic characteristics. Overall, 8.8% (95% CI, 8.3%-9.2%) of adults with medical conditions reported current marijuana use, and 3.9% (95% CI, 3.6%-4.3%) reported daily marijuana use. Among adults without medical conditions, 8.3% (95% CI, 7.8%-8.8%) reported current marijuana use and 3.6% (95% CI, 3.3%-4.0%) reported daily use. In the univariate analysis, current marijuana use among adults with medical conditions (vs those without medical conditions) was higher among women (6.9% [95% Cl, 6.3%-7.5%] vs 5.0% [95% Cl, 4.4%-5.6%]; difference, 1.9% [95% CI, 1.1%-2.8%]), Hispanic individuals (9.3% [95% CI, 7.7%-10.9%] vs 6.3% [95% CI, 5.2%-7.3%]; difference, 3.1% [95% CI, 1.2%-5.0%]) and those of other races/ethnicities (nonwhite, nonblack, and non-Hispanic, 11.5% [95% CI, 8.8%-14.2%] vs 7.3% [95% CI, 5.5%-9.1%]; difference, 4.2% [95% CI, 1.0%-7.5%]), college graduates (6.7% [95% CI, 6.0%-7.4%] vs 5.6% [95% CI, 5.0%-6.2%]; difference, 1.1% [95% CI, 0.2%-2.0%]), those employed (10.9% [95% CI, 10.1%-11.7%] vs 9.1% [95% Cl, 8.4%-9.7%]; difference, 1.9% [95% Cl, 0.8%-2.9%]), those who were unemployed (16.3% [95% Cl, 13.8%-18.8%] vs 11.4% [95% Cl, 9.1%-13.8%]; difference, 4.9% [95% Cl, 1.5%-8.2%]), renters (15.1% [95% CI, 14.1%-16.2%] vs 12.1% [95% CI, 11.1%-13.2%]; difference, 3.0% [95% CI, 1.5%-4.5%]), and those residing in states where marijuana was legal for either medical (7.1% [95% CI, 6.5%-7.7%] vs 6.1% [95% CI, 5.5%-6.6%]; difference, 1.0% [95% CI, 0.2%-1.8%]) or recreational (14.2% [95% CI, 12.9%-15.5%] vs 11.3% [95% CI, 10.0%-12.6%]; difference, 2.9% [95% CI, 1.0%-4.7%]) purposes. After adjusting for covariates, adults with medical conditions had a higher prevalence of current marijuana use than those without medical conditions across all subgroups.

The prevalence of current and daily marijuana use decreased with increasing age (eFigure in the Supplement). Across age groups, adults who reported medical conditions had a higher prevalence of current and daily marijuana use than those without medical conditions except for those aged 65 years or older. For instance, among those aged 18 to 24 years, the prevalence of current (25.2% [95% CI, 22.0%-28.3%] vs 14.2% [95% CI, 12.7%-15.8%]; difference 10.9% [95% CI, 7.4%-14.4%]) and daily (11.2% [95% CI, 8.7%-13.6%] vs 5.3% [95% CI, 4.4%-6.2%]; difference, 5.9% [95% CI, 3.2%-8.5%]) marijuana use was much higher for those with medical conditions than those without medical conditions. Among those aged 65 years and older with medical conditions, the prevalence was 2.4% (95% CI, 2.0%-2.8%) for current marijuana use and 0.9% (95% CI, 0.7%-1.2%) for daily marijuana use.

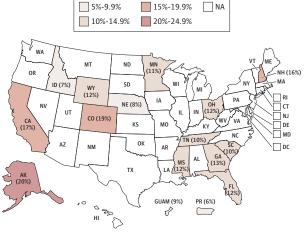
The state-specific prevalence of marijuana use by age group and medical condition is presented in the **Figure**. There was a large variation in marijuana use across US states and territories. For instance, Alaska had the highest prevalence of current marijuana use among adults aged 18 to 34 years with medical conditions (38%; 95% CI, 30.1%-46.7%), more than 4 times higher than the prevalence among their counterparts in Guam (9%; 95% CI, 2.1%-16.3%).

Figure. Prevalence of Current Marijuana Use by Select State and Medical Conditions, Combined 2016 and 2017 Behavioral Risk Factor Surveillance System Surveys

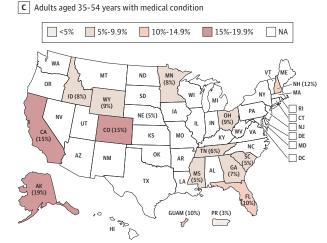
A Adults aged 18-34 years with medical condition



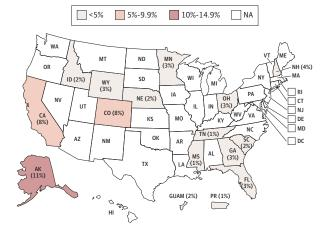
B Adults aged 18-34 years with no medical condition



D Adults aged 35-54 years with no medical condition



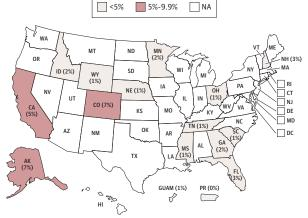
E Adults aged ≥55 years with medical condition



Maps show percentage of current marijuana use among adults in the following categories: aged 18 to 34 years with a medical condition (A), aged 18 to 34 years without a medical condition (B), aged 35 to 54 years with a medical condition (C), aged 35 to 54 years without a medical condition (D), aged 55 years and older with a medical condition

<5% 5%-9.9% 10%-14.9% NA WA МТ ND OR NH (10%) MA ID (4%) SD WY (7%) NE (2%) NV − ст υт ΠŊ CO (11%) VA CA (8%) кs мо DE κv · 🗌 MD TN (5%) ОК AZ DC NM AR AL тх LA (5% AK (14%) GUAM (3%) PR (3%) ,0 D PD P HI \Diamond

F Adults aged \geq 55 years with no medical condition



(E), and aged 55 years and older without a medical condition (F). At the time of the survey, medical marijuana use was legal in Minnesota, and recreational was legal in Alaska, Colorado, and California. NA indicates not applicable.

Table 2 presents the prevalence and adjusted odds ratios (AORs) of current marijuana use by age group and medical condition. Across age groups, adults who reported any medical condition had higher odds of current marijuana use than those who reported no medical conditions (AORs, 1.8 [95% CI, 1.5-2.1] for adults aged 18-34 years, 1.4 [95% CI, 1.2-1.7] for adults aged 35-54 years, and 1.6 [95% CI, 1.3-2.0] for adults aged \geq 55 years). Adults with multiple medical conditions were more likely to report current marijuana use than those with only 1 medical condition. Among young adults aged 18 to 34 years, ever having a stroke (AOR, 2.5; 95% CI, 1.2-5.1), heart attack (AOR, 2.7; 95% CI, 1.2-6.1), asthma (AOR, 1.6; 95% CI, 1.3-1.9), COPD (AOR, 3.4; 95% CI, 2.3-4.9), arthritis (AOR, 2.0; 95% Cl, 1.6-2.6), cancer other than skin cancer (AOR, 2.8; 95% Cl, 1.7-4.6), or depression (AOR, 2.8; 95% Cl, 2.3-3.4) was associated with higher odds of reporting current marijuana use compared with those without chronic medical conditions. Among adults aged 35 to 54 years, ever having asthma (AOR, 1.5; 95% CI, 1.2-2.0), COPD (AOR, 1.8; 95% CI, 1.3-2.5), arthritis (AOR, 1.5; 95% CI, 1.2-1.8), kidney disease (AOR, 2.7; 95% CI, 1.3-5.7), cancer other than skin cancer (AOR, 2.2; 95% CI, 1.6-3.2), or depression (AOR, 2.0; 95% CI, 1.6-2.5) was associated with increased odds of current marijuana use. Among adults aged 55 years and older, ever having a heart attack (AOR, 1.7; 95% CI, 1.2-2.5), coronary heart disease (AOR, 1.6; 95% CI, 1.1-2.2), asthma (AOR, 2.1; 95% CI, 1.5-2.8), COPD (AOR, 2.1; 95% CI, 1.6-2.9), arthritis (AOR, 1.5; 95% CI, 1.2-1.9), kidney disease (AOR, 1.7; 95% CI, 1.0-2.9), skin cancer (AOR, 1.5; 95% CI, 1.1-2.1), other cancer (AOR, 1.9; 95% CI, 1.4-2.8), or depression (AOR, 2.8; 95% CI, 2.3-3.4) was associated with higher odds of reporting current marijuana use compared with those without chronic medical conditions.

Table 3 presents the distribution of primary ways to use marijuana among current marijuana users. In 2017, most current marijuana users (77.5%; 95% CI, 74.7%-80.3%) reported that they primarily smoked marijuana, followed by eating it (9.0%; 95% CI, 7.0%-10.9%), vaporizing it (9.0%; 95% CI, 7.1%-10.9%), dabbing it (3.1%; 95% CI, 2.0%-4.2%), other ways (1.1%; 95% CI, 0.6%-1.6%), and drinking it (0.4%; 95% CI, 0.1%-0.7%). Daily marijuana users were more likely than nondaily marijuana users to report smoking marijuana (83.0% [95% CI, 79.3%-86.7%] vs 72.8% [95% CI,

| | Aged 18-34 y (n = 247 | 39) | Aged 35-54 y (n = 45 3 | (73) | Aged ≥55 y (n = 98 924) | |
|---------------------------------------|----------------------------------|---------------------------|----------------------------------|---------------------------|----------------------------------|---------------------------|
| Characteristic | Weighted % (95% CI) ^a | AOR (95% CI) ^b | Weighted % (95% CI) ^a | AOR (95% CI) ^b | Weighted % (95% CI) ^a | AOR (95% CI) ^b |
| Medical condition | | | | | | |
| No | 13.1 (12.1-14.1) | 1 [Reference] | 6.5 (5.7-7.3) | 1 [Reference] | 3.0 (2.5-3.5) | 1 [Reference] |
| Any | 21.9 (20.2-23.7) | 1.8 (1.5-2.1) | 9.9 (8.8-10.9) | 1.4 (1.2-1.7) | 4.1 (3.7-4.5) | 1.6 (1.3-2.0) |
| No. of medical conditions | | | | | | |
| 1 | 21.1 (19.0-23.1) | 1.9 (1.6-2.2) | 8.2 (6.9-9.5) | 1.3 (1.0-1.6) | 3.5 (2.9-4.0) | 1.3 (1.0-1.6) |
| 2 | 23.8 (19.7-27.9) | 2.1 (1.6-2.7) | 11.6 (9.7-13.4) | 1.9 (1.5-2.4) | 4.8 (3.9-5.7) | 2.0 (1.5-2.7) |
| ≥3 | 25.7 (19.5-31.9) | 3.1 (2.0-4.9) | 12.6 (9.7-15.5) | 1.8 (1.4-2.3) | 4.1 (3.5-4.8) | 1.8 (1.4-2.4) |
| Type of medical condition | | | | | | |
| Stroke | 22.4 (10.8-34.0) | 2.5 (1.2-5.1) | 8.6 (5.1-12.1) | 1.0 (0.6-1.7) | 3.9 (2.9-4.9) | 1.5 (1.0-2.2) |
| Heart attack | 26.9 (13.2-40.6) | 2.7 (1.2-6.1) | 11.6 (7.2-16.0) | 1.6 (1.0-2.5) | 3.8 (2.8-4.8) | 1.7 (1.2-2.5) |
| Angina or coronary heart disease | 11.2 (4.1-18.3) | 1.2 (0.5-2.8) | 8.6 (4.9-12.4) | 1.3 (0.8-2.2) | 3.8 (2.8-4.8) | 1.6 (1.1-2.2) |
| Asthma | 19.8 (17.3-22.2) | 1.6 (1.3-1.9) | 10.9 (8.6-13.1) | 1.5 (1.2-2.0) | 5.2 (4.1-6.3) | 2.1 (1.5-2.8) |
| Chronic obstructive pulmonary disease | 30.7 (24.0-37.3) | 3.4 (2.3-4.9) | 13.0 (10.3-15.7) | 1.8 (1.3-2.5) | 5.1 (4.1-6.1) | 2.1 (1.6-2.9) |
| Diabetes | 11.4 (6.1-16.7) | 0.9 (0.5-1.7) | 5.2 (3.7-6.7) | 0.8 (0.6-1.2) | 2.3 (1.7-2.9) | 1.0 (0.7-1.3) |
| Arthritis | 20.2 (16.7-23.7) | 2.0 (1.6-2.6) | 10.2 (8.6-11.8) | 1.5 (1.2-1.8) | 3.5 (3.1-4.0) | 1.5 (1.2-1.9) |
| Kidney disease | 20.0 (9.7-30.3) | 1.4 (0.6-3.2) | 14.3 (6.3-22.3) | 2.7 (1.3-5.7) | 4.1 (2.4-5.9) | 1.7 (1.0-2.9) |
| Skin cancer | 14.8 (2.9-26.7) | 1.5 (0.5-4.4) | 10.5 (4.3-16.7) | 1.3 (0.8-1.9) | 3.9 (3.1-4.8) | 1.5 (1.1-2.1) |
| Other cancer | 23.7 (14.9-32.5) | 2.8 (1.7-4.6) | 11.3 (8.3-14.3) | 2.2 (1.6-3.2) | 4.4 (3.3-5.5) | 1.9 (1.4-2.8) |
| Depression | 26.7 (24.0-29.4) | 2.8 (2.3-3.4) | 12.7 (11.2-14.1) | 2.0 (1.6-2.5) | 6.9 (5.9-8.0) | 2.8 (2.2-3.7) |

Abbreviation: AOR, adjusted odds ratio.

^a Weighted percentages and 95% CIs were reported by taking the complex sampling design into account.

^b Multivariable logistic regression was performed to compare the difference in marijuana use by medical condition. The analysis was adjusted by age, sex, race/ethnicity, education, income, survey year, and state.

68.7%-76.8%]) and less likely to report eating marijuana (4.2% [95% CI, 2.4%-5.9%] vs 13.0% [95% CI, 9.9%-16.2%]). The method of administration was similar between adults with and without medical conditions.

As shown in Table 4, in 2017, 35.1% (95% CI, 31.9%-38.2%) of current marijuana users reported that they used marijuana only for medical reasons, 45.6% (95% CI, 42.4%-48.9%) reported that they used marijuana only for nonmedical purposes, and 19.3% (95% CI, 16.3%-22.2%) reported they used marijuana for both reasons. Daily marijuana users were less likely than nondaily users to report using marijuana for nonmedical purposes (35.6% [95% CI, 30.8%-40.3%] vs 53.6% [95% CI, 49.1%-58.1%]) but more likely to report using marijuana for both reasons (26.5% [95% Cl, 21.9%-31.1%] vs 13.6% [9.7%-17.4%]; P < .001). Adults with medical conditions were more likely than those without medical conditions to report using marijuana for medical reasons (45.5% [95% CI, 41.1%-49.8%] vs 21.8% [95% CI, 17.8%-25.7%]; difference, 23.7% [95% CI, 17.8%-29.6%]) and less likely to report using marijuana for nonmedical reasons (36.2% [95% CI, 32.1%-40.3%] vs 57.7% [95% CI, 52.6%-62.9%]; difference, -21.5% [95% CI, -28.1% to 14.9%]) or for both reasons (18.3% [95% CI, 14.8%-21.8%] vs 20.5% [95% CI, 15.6%-25.5%]). The likelihood of reporting use of marijuana for medical purposes increased by the number of medical conditions (36.1% [95% CI, 30.0%-42.1%] for 1 medical condition vs 68.7% [95% CI, 60.6%-76.8%] for ≥3 conditions; P < .001). Reasons for using marijuana also varied by type of medical condition. For example, among those using marijuana for medical purposes, the prevalence ranged from 64.3% (95% CI, 57.6%-70.9%) for those with arthritis to 43.7% (95% CI, 33.8%-53.6%) for those with COPD.

| | Ways to Primarily Use Marijuana, Weighted % (95% CI) ^a | | | | | | | |
|---------------------------------------|---|-----------------|--------------------|----------------|-----------------|----------------|--|--|
| Characteristic | Smoke (n = 2750) | Eat (n = 265) | Vaporize (n = 214) | Drink (n = 23) | Dab (n = 62) | Other (n = 47) | | |
| Overall | 77.5 (74.7-80.3) | 9.0 (7.0-10.9) | 9.0 (7.1-10.9) | 0.4 (0.1-0.7) | 3.1 (2.0-4.2) | 1.1 (0.6-1.6) | | |
| Daily marijuana user | | | | | | | | |
| No | 72.8 (68.7-76.8) | 13.0 (9.9-16.2) | 10.6 (8-13.2) | 0.4 (0.0-1.0) | 2.0 (0.7-3.3) | 1.2 (0.5-1.9) | | |
| Yes | 83.0 (79.3-86.7) | 4.2 (2.4-5.9) | 7.0 (4.3-9.8) | 0.4 (0.0-0.7) | 4.4 (2.5-6.3) | 1.0 (0.3-1.8) | | |
| Medical condition | | | | | | | | |
| No | 77.9 (73.7-82.2) | 10.2 (6.8-13.5) | 8.9 (6.2-11.6) | 0.1 (0.0-0.1) | 2.4 (1.1-3.7) | 0.6 (0.0-1.2) | | |
| Any | 77.1 (73.4-80.8) | 8.0 (5.8-10.3) | 9.0 (6.4-11.6) | 0.7 (0.1-1.3) | 3.7 (2.0-5.4) | 1.5 (0.7-2.3) | | |
| No. of medical conditions | | | | | | | | |
| 1 | 77.7 (72.4-83.0) | 7.9 (4.8-11.0) | 9.4 (5.4-13.4) | 0.1 (0.0-0.3) | 4.2 (1.7-6.7) | 0.7 (0.1-1.4) | | |
| 2 | 79.2 (72.9-85.6) | 6.1 (2.8-9.3) | 9.5 (5.1-14.0) | 1.5 (0.0-3.5) | 2.9 (0.0-6.0) | 0.8 (0.1-1.5) | | |
| ≥3 | 72.3 (64.1-80.5) | 11.2 (4.9-17.6) | 7.2 (2.4-12.1) | 1.1 (0.0-2.4) | 3.3 (0.0-6.6) | 4.8 (1.2-8.5) | | |
| Type of medical condition | | | | | | | | |
| Stroke | 88.3 (79.5-97.1) | 5.0 (0.0-11.7) | 1.2 (0.0.4-2.1) | 0.5 (0.0-1.3) | 2.5 (0.0-7.1) | 2.4 (0.0-5.6) | | |
| Heart attack | 88.3 (77.2-99.4) | 1.7 (0.0-4.4) | 1.0 (0.0-2.1) | 0.0 (0.0-0.0) | 1.9 (0.0-5.6) | 7.1 (0.0-17.4) | | |
| Angina or coronary heart disease | 88.6 (81.7-95.5) | 2.6 (0.0-5.4) | 2.1 (0.0-4.5) | 0.2 (0.0-0.6) | 3.0 (0.0-6.9) | 3.5 (0.0-7.1) | | |
| Asthma | 75.7 (69.6-81.8) | 7.9 (4.4-11.3) | 9.7 (5.2-14.2) | 1.4 (0.0-3.1) | 2.6 (0.5-4.7) | 2.6 (0.6-4.7) | | |
| Chronic obstructive pulmonary disease | 82.5 (74.2-90.9) | 3.5 (0.5-6.6) | 4.5 (0.0-9.4) | 0.7 (0.0-2.1) | 5.3 (0.0-10.5) | 3.5 (0.0-7.8) | | |
| Diabetes | 80.6 (68.4-92.8) | 8.5 (0.0-18.8) | 3.0 (0.2-5.7) | 0.1 (0.0-0.2) | 4.6 (0.0-11.5) | 3.3 (0.0-6.9) | | |
| Arthritis | 69.9 (63.5-76.3) | 14.2 (8.9-19.6) | 9.1 (5.0-13.1) | 1.2 (0.1-2.4) | 2.4 (0.6-4.2) | 3.1 (0.8-5.4) | | |
| Kidney disease | 68.6 (50.6-86.6) | 1.2 (0.0-3.4) | 15.1 (1.6-28.5) | 1.6 (0.0-4.7) | 10.1 (0.0-23.7) | 3.5 (0.0-7.4) | | |
| Skin cancer | 68.3 (53.4-83.2) | 15.1 (2.1-28.1) | 5.8 (0.2-11.5) | 1.8 (0.0-5.1) | 7.6 (0.0-16.3) | 1.4 (0.0-3.4) | | |
| Other cancer | 65.9 (52.5-79.3) | 10.6 (3.1-18.0) | 16.5 (4.3-28.6) | 1.1 (0.0-2.6) | 3.4 (0.0-9.9) | 2.6 (0.0-5.7) | | |
| Depression | 79.2 (74.5-83.9) | 6.6 (3.9-9.3) | 8.3 (5.2-11.5) | 0.7 (0.0-1.6) | 3.5 (1.3-5.7) | 1.7 (0.5-3.0) | | |

^a Weighted percentages and 95% CIs were reported by taking the complex sampling design into account.

Discussion

To our knowledge, this is the first study to report national estimates of current and daily marijuana use among adults with medical conditions. Compared with those with no medical conditions, adults with medical conditions had a significantly higher prevalence of current and daily marijuana use across all age groups except those aged 65 years or older. Among young adults aged 18 to 24 years with medical conditions, 25.2% reported current use of marijuana and 11.2% used marijuana on a daily basis.

Confidence in our findings is bolstered by the fact that our findings of marijuana use among the general population are consistent with previous studies.¹⁰ We found that marijuana use decreased with increasing age and that adults aged 18 to 24 years had the highest prevalence of current marijuana use (25.2%), more than 10 times higher than those aged 65 years and older (2.4%). We also found a wide variation across age groups associated with marijuana use among adults with and without medical conditions. These disparities could be due to differences in perceived harm and benefits of marijuana use across age groups. For instance, Keyhani et al⁴ reported that adults aged 65 years or older were more likely to view marijuana as very addictive and harmful compared with adults in other age groups, partly because of the stigma in past decades that was associated with marijuana use. However, public opinions on marijuana use have been softening,¹ and fewer older adults are reporting disapproval of marijuana use.¹¹ The increase in public acceptance of marijuana use could lead older adults to start using marijuana for medical conditions.

This study also identified a large variation of marijuana use among adults with medical conditions across select US states and territories, with Alaska having a prevalence among those aged 18 to 34 years more than 4 times higher than that in Guam (38% vs 9%). The geographic variation in marijuana use could be attributable to the availability of marijuana products associated with legal status as well as variations in perceptions of the risks and benefits of marijuana.

Table 4. Distribution of Reasons to Use Marijuana Among Current Marijuana Users, 2017 Behavioral Risk Factor Surveillance System Survey

| | Reasons to Use Marijuana, Weighted % (95% CI) ^a | | | | | | |
|---------------------------------------|--|-----------------------|------------------|--|--|--|--|
| Characteristic | Medical (n = 1217) | Nonmedical (n = 1763) | Both (n = 606) | | | | |
| Overall | 35.1 (31.9-38.2) | 45.6 (42.4-48.9) | 19.3 (16.3-22.2) | | | | |
| Daily marijuana user | | | | | | | |
| No | 32.8 (28.6-37.1) | 53.6 (49.1-58.1) | 13.6 (9.7-17.4) | | | | |
| Yes | 37.9 (33.2-42.7) | 35.6 (30.8-40.3) | 26.5 (21.9-31.1) | | | | |
| Medical condition | | | | | | | |
| No | 21.8 (17.8-25.7) | 57.7 (52.6-62.9) | 20.5 (15.6-25.5) | | | | |
| Any condition | 45.5 (41.1-49.8) | 36.2 (32.1-40.3) | 18.3 (14.8-21.8) | | | | |
| No. of medical conditions | | | | | | | |
| 1 | 36.1 (30.0-42.1) | 44.1 (38.1-50.1) | 19.8 (14.4-25.3) | | | | |
| 2 | 46.7 (38.8-54.6) | 35.7 (27.8-43.6) | 17.6 (11.6-23.7) | | | | |
| ≥3 | 68.7 (60.6-76.8) | 16.2 (10.1-22.3) | 15.1 (9.4-20.8) | | | | |
| Type of medical condition | | | | | | | |
| Stroke | 54.3 (37.7-71.0) | 30.2 (15.2-45.3) | 15.4 (4.2-26.7) | | | | |
| Heart attack | 49.8 (32.3-67.4) | 37.8 (20.5-55.1) | 12.3 (0.0-24.7) | | | | |
| Angina or coronary heart disease | 52.6 (35.9-69.3) | 29.7 (13.7-45.8) | 17.7 (3.8-31.6) | | | | |
| Asthma | 45.9 (38.1-53.7) | 37.1 (30.0-44.1) | 17.0 (12.0-22.1) | | | | |
| Chronic obstructive pulmonary disease | 43.7 (33.8-53.6) | 33.7 (23.8-43.7) | 22.6 (13.6-31.6) | | | | |
| Diabetes | 51.7 (38.0-65.4) | 33.0 (19.6-46.4) | 15.3 (6.4-24.2) | | | | |
| Arthritis | 64.3 (57.6-70.9) | 23.1 (17.1-29.1) | 12.7 (9.0-16.3) | | | | |
| Kidney disease | 57.4 (36.3-78.6) | 24.2 (6.5-41.8) | 18.4 (4.7-32.0) | | | | |
| Skin cancer | 62.5 (46.5-78.4) | 27.2 (14.3-40.0) | 10.4 (2.1-18.6) | | | | |
| Other cancer | 47.7 (35.5-59.9) | 22.9 (12.3-33.5) | 29.4 (16.3-42.5) | | | | |
| Depression | 48.9 (43.2-54.5) | 31.7 (26.4-37.0) | 19.4 (14.3-24.6) | | | | |

^a Weighted percentages and 95% CIs were reported by taking the complex sampling design into account.

Consistent with previous studies,^{12,13} this analysis found that combusted methods of marijuana administration were most prevalent among US adults. We add to the literature by determining that the method of administration did not differ between adults with and without medical conditions. It is of concern that the great majority (77.5%) of current marijuana users with medical conditions consume marijuana by smoking it. Marijuana smoke contains many chemicals found in cigarette smoke (eg, carcinogens, carbon monoxide, tar, and bronchial irritants)^{14,15} and is associated with adverse outcomes on pulmonary function and increased respiratory symptoms.^{15,16}

Nearly one-half (45.5%) of people with medical conditions reported that they use marijuana solely for medical purposes. They were more likely to report this than people with no medical conditions. However, most people with medical conditions were using marijuana recreationally—for only nonmedical purposes (36.2%) and for both medical and nonmedical reasons (18.3%). In scenarios where a drug has well-established health benefits, good manufacturing processes, and minimal risks, the reason that a patient takes a drug is immaterial. For example, it does not matter that a person with migraine headaches, who also has concerns about aging skin, derives both medical and cosmetic benefits from Botox therapy. Marijuana, however, can vary widely according to mode of delivery and is associated with several known adverse health outcomes, ^{5,17} including increased respiratory symptoms, impaired short-term memory, and increased risk of psychiatric illness and addiction. It is important for health care professionals to understand whether patients are using marijuana for medical or recreational purposes, and how patients are consuming their marijuana, to better advise patients about the adverse health outcomes and potential benefits.

Patients who are using marijuana for a medical condition should be informed of evidence of efficacy and adverse outcomes for that condition. Those who are using marijuana recreationally should also be informed of the adverse health outcomes and benefits of marijuana consumption. Clinical information that might facilitate such patient-clinician discussions includes use and frequency of marijuana, use and adherence to evidence-based treatment for the chronic condition(s) of the patient, the patient's chronic disease control and outcomes, and marijuana-related health outcomes and symptoms.

This study further examined the associations between marijuana use and 11 chronic health conditions. It is notable that adults with respiratory conditions, such as asthma or COPD, reported a higher prevalence of current marijuana use than those without these conditions across all age groups. For instance, adults aged 18 to 34 years with COPD had almost 3 times higher odds of reporting current marijuana use than their peers without COPD (AOR, 3.4; 95% Cl, 2.3-4.9). It is possible that long-term marijuana use was a contributing factor to their comorbid condition. It is also possible that these adults were using marijuana for relief from pain, anxiety, stress, or depression.⁴

The benefits of marijuana in treating chronic pain have been documented in previous studies.^{18,19} A report from the National Academies of Sciences, Engineering, and Medicine¹⁹ concluded that there is substantive evidence that cannabis is effective for the treatment of chronic pain in adults. One systemic study¹⁸ reviewed 16 studies with 1750 participants and found that the potential benefits of cannabis-based medicine in chronic neuropathic pain might be outweighed by their potential harms. However, another systemic review²⁰ of intervention trials and observational trials also found limited or insufficient evidence that marijuana use may relieve neuropathic pain or other types of chronic pain, and findings on marijuana's effects on anxiety, stress, and depression are mixed to negative.²¹ This suggests that some patients who are using marijuana for these conditions could be better served by evidence-based psychotherapy or US Food and Drug Administration-approved medications than by continued use of marijuana. Primary care clinicians and specialists should be aware that patients in their care with medical conditions, especially young adults, have a high probability of marijuana use. They should screen for marijuana use and have open conversations regarding the potential adverse health effects and benefits of marijuana use for patients' specific conditions.

Limitations

Our findings are subject to several limitations. First, the BRFSS data are cross-sectional; thus, we were unable to examine causal relationships between medical comorbidity and marijuana use.

JAMA Network Open. 2019;2(9):e1911936. doi:10.1001/jamanetworkopen.2019.11936

Second, data were collected from select US states. The BRFSS supported 25 modules in 2016 and 29 modules in 2017, but states limited modules to only the most useful for their state program purposes to keep surveys at a reasonable length.⁷ Thus, our findings were limited to these states and might not be generalizable to populations residing in other states or the United States as a whole. However, the prevalence estimates of current marijuana use among adults with medical conditions (8.8%) and those without medical conditions (8.3%) in our study are close to the results of another national study (prevalence, 8.7%) using KnowledgePanel.¹² Third, chronic health conditions are self-reported and are subject to social desirability bias. However, the reliability and validity of BRFSS data on medical conditions have been validated in previous studies.²²⁻²⁴ Fourth, because the BRFSS only includes questionnaires regarding lifetime status of most chronic health conditions ("Has a doctor, nurse, or other health professional ever told you that you have...?"), we were unable to measure the current status of chronic health conditions.

Conclusions

This study analyzed a large probability sample about current and daily marijuana use among US adults with medical conditions and reported large variations of marijuana use by key sociodemographic factors and geographic regions. Adults with medical conditions, especially those with respiratory conditions, cancer, and depression, were more likely to use marijuana. At present, marijuana use prevalence decreases with age, even among people with medical conditions. Because public perceptions of marijuana are becoming more favorable and medical conditions increase with age, older adults might also become frequent consumers of marijuana. Hence, continuous surveillance of marijuana use across all age groups is warranted. Clinicians should screen for marijuana use among patients and initiate open discussions with patients about the benefits and risks associated with marijuana for their comorbid conditions and long-term health. Policy makers should monitor health claims made by merchants and perceptions of benefits among consumers to ensure that patients—especially those with existing medical conditions—understand the evolving knowledge base regarding the risks and benefits of marijuana consumption.

ARTICLE INFORMATION

Accepted for Publication: July 31, 2019.

Published: September 20, 2019. doi:10.1001/jamanetworkopen.2019.11936

Open Access: This is an open access article distributed under the terms of the CC-BY License. © 2019 Dai H et al. *JAMA Network Open*.

Corresponding Author: Hongying Dai, PhD, 984355 Nebraska Medical Center, Omaha, NE 68198-4355 (daisy.dai @unmc.edu).

Author Affiliations: College of Public Health, University of Nebraska Medical Center, Omaha (Dai); Department of Population Health, University of Kansas Medical Center, Kansas City (Richter).

Author Contributions: Dr Dai had full access to all of the data in the study and takes responsibility for the integrity of the data and the accuracy of the data analysis.

Concept and design: Dai.

Acquisition, analysis, or interpretation of data: Both authors.

Drafting of the manuscript: Both authors.

Critical revision of the manuscript for important intellectual content: Both authors.

Statistical analysis: Dai.

Administrative, technical, or material support: Both authors.

Supervision: Dai.

Conflict of Interest Disclosures: None reported.

REFERENCES

 Hartig H, Geiger AW. About six-in-ten Americans support marijuana legalization. https://www.pewresearch.org/ fact-tank/2018/10/08/americans-support-marijuana-legalization/. Published October 8, 2018. Accessed July 20, 2019.

2. Governing the States and Localities. State marijuana laws in 2019 map. https://www.governing.com/gov-data/safety-justice/state-marijuana-laws-map-medical-recreational.html. Accessed July 20, 2019.

3. Substance Abuse and Mental Health Services Administration. Key substance use and mental health indicators in the United States: results from the 2017 National Survey on Drug Use and Health (HHS publication No. SMA 18-5068, NSDUH Series H-53). https://www.samhsa.gov/data/. Published 2018. Accessed July 20, 2019.

4. Keyhani S, Steigerwald S, Ishida J, et al. Risks and benefits of marijuana use: a national survey of U.S. adults. *Ann Intern Med.* 2018;169(5):282-290. doi:10.7326/M18-0810

5. Volkow ND, Baler RD, Compton WM, Weiss SR. Adverse health effects of marijuana use. *N Engl J Med*. 2014;370 (23):2219-2227. doi:10.1056/NEJMra1402309

6. Han BH, Palamar JJ. Marijuana use by middle-aged and older adults in the United States, 2015-2016. Drug Alcohol Depend. 2018;191:374-381. doi:10.1016/j.drugalcdep.2018.07.006

7. Centers for Disease Control and Prevention. Behavioral Risk Factor Surveillance System. https://www.cdc. gov/brfss/. Accessed March 5, 2019.

8. Centers for Disease Control and Prevention. Behavioral Risk Factor Surveillance System: 2016 summary data quality report. https://www.cdc.gov/brfss/annual_data/2016/pdf/2016-sdqr.pdf. Published June 29, 2017. Accessed May 21, 2018.

9. Centers for Disease Control and Prevention. Behavioral Risk Factor Surveillance System: 2017 summary data quality report. https://www.cdc.gov/brfss/annual_data/2017/pdf/2017-sdqr-508.pdf. Published June 13, 2018. Accessed July 31, 2018.

 Azofeifa A, Mattson ME, Schauer G, McAfee T, Grant A, Lyerla R. National estimates of marijuana use and related indicators: National Survey on Drug Use and Health, United States, 2002-2014. *MMWR Surveill Summ*. 2016;65(11):1-28. doi:10.15585/mmwr.ss6511a1

11. Salas-Wright CP, Vaughn MG, Cummings-Vaughn LA, et al. Trends and correlates of marijuana use among late middle-aged and older adults in the United States, 2002-2014. *Drug Alcohol Depend*. 2017;171:97-106. doi:10. 1016/j.drugalcdep.2016.11.031

12. Steigerwald S, Wong PO, Cohen BE, et al. Smoking, vaping, and use of edibles and other forms of marijuana among U.S. adults. *Ann Intern Med.* 2018;169(12):890-892. doi:10.7326/M18-1681

13. Schauer GL, King BA, Bunnell RE, Promoff G, McAfee TA. Toking, vaping, and eating for health or fun: marijuana use patterns in adults, U.S., 2014. *Am J Prev Med*. 2016;50(1):1-8. doi:10.1016/j.amepre.2015.05.027

14. Moir D, Rickert WS, Levasseur G, et al. A comparison of mainstream and sidestream marijuana and tobacco cigarette smoke produced under two machine smoking conditions. *Chem Res Toxicol*. 2008;21(2):494-502. doi: 10.1021/tx700275p

15. Wu TC, Tashkin DP, Djahed B, Rose JE. Pulmonary hazards of smoking marijuana as compared with tobacco. *N Engl J Med*. 1988;318(6):347-351. doi:10.1056/NEJM198802113180603

16. Tetrault JM, Crothers K, Moore BA, Mehra R, Concato J, Fiellin DA. Effects of marijuana smoking on pulmonary function and respiratory complications: a systematic review. *Arch Intern Med*. 2007;167(3):221-228. doi:10.1001/archinte.167.3.221

17. Hall W, Degenhardt L. Adverse health effects of non-medical cannabis use. *Lancet*. 2009;374(9698): 1383-1391. doi:10.1016/S0140-6736(09)61037-0

18. Mücke M, Phillips T, Radbruch L, Petzke F, Häuser W. Cannabis-based medicines for chronic neuropathic pain in adults. *Cochrane Database Syst Rev.* 2018;3:CD012182.

19. National Academies of Sciences, Engineering, and Medicine. *The Health Effects of Cannabis and Cannabinoids: The Current State of Evidence and Recommendations for Research*. Washington, DC: National Academies Press; 2017.

20. Nugent SM, Morasco BJ, O'Neil ME, et al. The effects of cannabis among adults with chronic pain and an overview of general harms: a systematic review. *Ann Intern Med.* 2017;167(5):319-331. doi:10.7326/M17-0155

21. Mammen G, Rueda S, Roerecke M, Bonato S, Lev-Ran S, Rehm J. Association of cannabis with long-term clinical symptoms in anxiety and mood disorders: a systematic review of prospective studies. *J Clin Psychiatry*. 2018;79 (4):17r11839. doi:10.4088/JCP.17r11839

22. Pierannunzi C, Hu SS, Balluz L. A systematic review of publications assessing reliability and validity of the Behavioral Risk Factor Surveillance System (BRFSS), 2004-2011. *BMC Med Res Methodol*. 2013;13:49. doi:10.1186/1471-2288-13-49

23. Fahimi M, Link M, Mokdad A, Schwartz DA, Levy P. Tracking chronic disease and risk behavior prevalence as survey participation declines: statistics from the behavioral risk factor surveillance system and other national surveys. *Prev Chronic Dis*. 2008;5(3):A80.

24. Li C, Balluz LS, Ford ES, Okoro CA, Zhao G, Pierannunzi C. A comparison of prevalence estimates for selected health indicators and chronic diseases or conditions from the Behavioral Risk Factor Surveillance System, the National Health Interview Survey, and the National Health and Nutrition Examination Survey, 2007-2008. *Prev Med*. 2012;54(6):381-387. doi:10.1016/j.ypmed.2012.04.003

SUPPLEMENT.

eTable. Sociodemographic Comparison of Adults With and Without Medical Conditions, Combined 2016 and 2017 BRFSS

eFigure. Prevalence of Current and Daily Marijuana Use by Medical Condition and Age Group